### Slido for Virtual Events and Conferences



slido

### 10 Tips For Running Virtual Events

- **1.** Leave more time for interaction due to a delay
- 2. Pull out questions from the attendees ("Take 30s to formulate your Qs.")
- **3.** Share the access with online speakers so they can monitor incoming questions
- 4. Share the screen with questions and polls so online participants can follow
- **5.** Use polls more frequently than in live events to have feedback from online participants (often the only way to hear from them)
- 6. Have a dedicated host who can ask questions, run polls and communicate with online audience
- 7. Address online people repeatedly and encourage them to participate
- 8. In larger meetings, have a person dedicated to troubleshooting and addressing tech requests
- 9. Think of sharing a special content during breaks (e.g. sport studio)
- **10.** Use quizzes to deliver stats, report or survey results



## **#1 Tech Solution**

How to use Slido with video conferencing tools



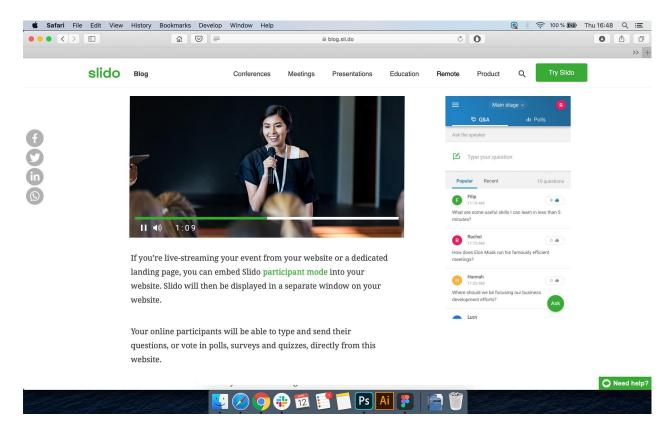
# How to use Slido with video conferencing tools

- 1. Embed Slido into your website (next to your live stream)
- 2. Integrate live video with Slido event
- 3. Participants join Slido via their devices (as if in live events)



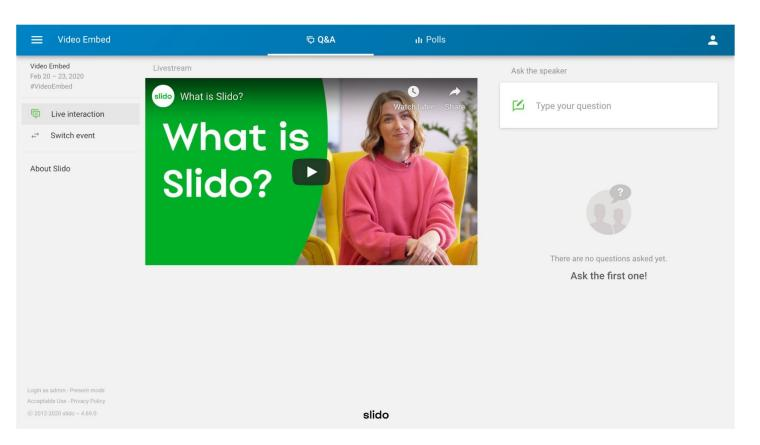
<sup>\*</sup> the links are clickable

#### 1. Embed Slido into your website





### 2. Integrate live video with Slido event





## 3. Share Slido on screen + participants join

via their devices



## #2 Tech Solution

How to seamlessly display content and Slido when sharing screen




## How to seamlessly display content and Slido when sharing screen

- 1. Switcher
- 2. Google Slides integration
- 3. PowerPoint integration



#### 1. Switcher

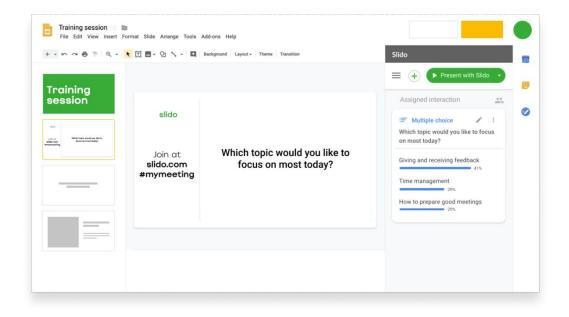
Use our free Switcher app to seamlessly switch between Slido and your presentation.





### 2. Google Slides integration


Engage your audience with live polling and Q&A without ever leaving Google Slides.





### 3. PowerPoint integration

Add polls, quizzes and Q&A into your PowerPoint presentation.





### Resources

Learn more about ways to integrate Slido and your virtual meetings



### **FAQ** for Integrating Slido

Video: How to use Slido at your Remote meeting

Video: The easiest setup of Slido for you remote meeting

Integrate live video with Slido event

Embed your Slido event or a poll into a website

Switch between Slido and your presentation using Switcher

Use Slido with Google Slides



### Articles on Engaging virtual audiences

Best Practices for Running Virtual Events from Gerrit Heijkoop

The Future of Panel Discussions: Top Tips for Hosting Remote Presenters

Prezi, Zoom, and Slido Share Expert Tips for Engaging Virtual Audiences

Virtual event platforms to engage online audience

Three Key Elements Of Any Virtual Event

What is a Hybrid Event and How Do You Organize One?



## We are here for you

24/5 live chat support

